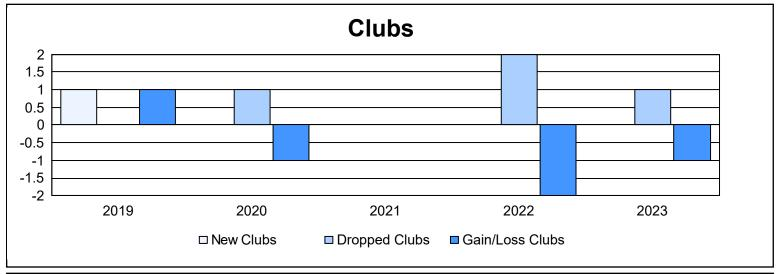
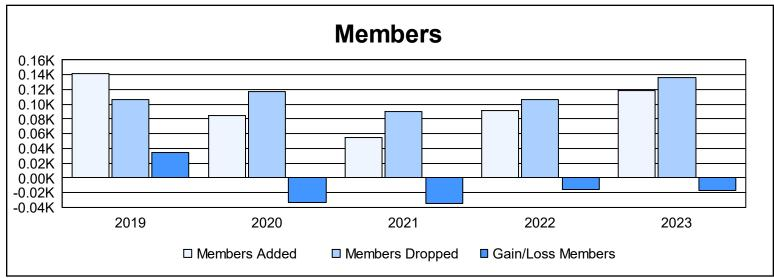
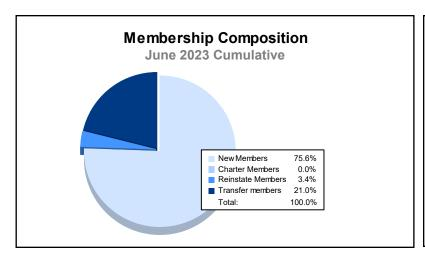
District 112 B

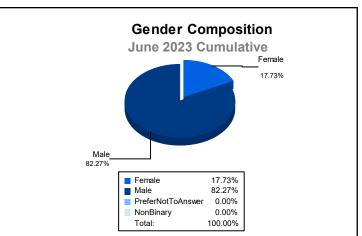
As of June 2023 Cumulative

Year	New Clubs	Dropped Clubs	Gain/ Loss Clubs	New Members	Charter Members	Reinstate Members	Transfer Members	Total Member Added	Total Members Dropped	Gain/ Loss Members
2018-2019	1	0	1	111	24	4	2	141	106	35
2019-2020	0	1	-1	79	0	0	5	84	117	-33
2020-2021	0	0	0	49	0	2	4	55	90	-35
2021-2022	0	2	-2	81	4	3	3	91	107	-16
2022-2023	0	1	-1	90	0	4	25	119	136	-17
Average	0	1	-1	82	6	3	8	98	111	-13









MBR0065 Page 2 of 2 5/10/2024 0:26:59PM